# CONCEPTplus





# BIMA P 480 Concept plus

the new dimension for routing and edge banding





## Working area

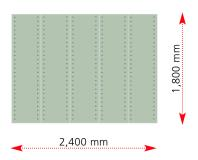
X 1 **2 x 2,100** (incl. edge banding)

X 2 **2 x 2,400** (routing and drilling only)

Y 1,400 | 1,800

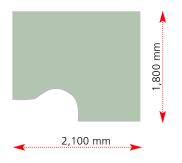
# BIMA **P 480** [Routing and drilling only]

Max. panel size [depending on the machine type]



# BIMA **P 480 V** [Edge banding]

Max. panel size [depending on the machine type]





Edge banding machine



# BIMA P 480 Concept plus

BIMA P 480 Concept *plus* – processing centre, the powerful alternative for more productivity. The new gantry machine, BIMA P 480 Concept *plus* with a tandem worktable, combines all features of a modern future-oriented stationary CNC processing machine for routing and edge banding.

- · Proven IMA reliability
- · High accuracy and stability
- Optimum performance and durability



**TOOL CHANGER** 

for 8 tools







Tool changer

### Routing and drilling machine

### BIMA **P 480**

- → ROUTING
- → DRILLING

For synchronous machining of up to 3 panels.



- 14 or 21 drill spindles with
   2 open spaces for additional units
- MAIN SPINDLE

   7.5 kW or 12 kW/24,000 min<sup>-1</sup>
- 2nd MAIN SPINDLE
   with 8-station tool changer for synchronous processing of 2 panels

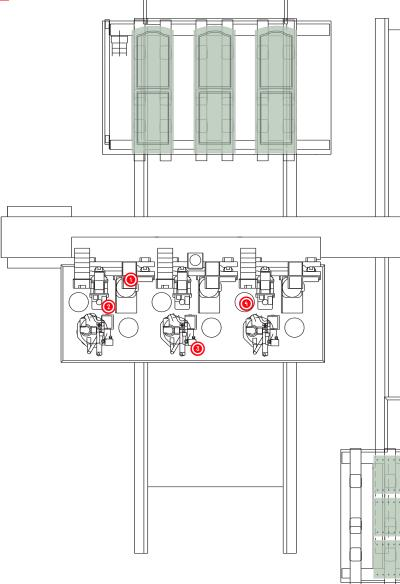
### 2<sup>nd</sup> DRILLING UNIT

• 14 or 21 spindles


 3rd MAIN SPINDLE
 with 8-station tool changer for synchronous processing of 3 panels

### 3<sup>rd</sup> DRILLING UNIT

• 14 or 21 spindles



# BIMA P 480 Concept plus for your individual mac BIMA P 480 Concept plus – the new concept for stationary CNC processing centre, equipped either as an edge banding or routing and drilling machine





- DRILLING UNIT

  14 or 21 spindles
- for adapter units
- **MAIN SPINDLE**
- 7.5 or 12 kW
- **TOOL CHANGER**
- 18 tools
- 2 or 6 tape coils

**GLUING UNIT** 







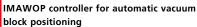
Gluing unit

### **Edge banding machine**

### BIMA **P 480 V**

- **.. ☆** ROUTING
- **EDGE BANDING**
- **EDGE FINISHING**
- ••• **DRILLING**

Continous machining of two panels, i.e. while the edge banding operation is being carried out on the front side of the gantry, the boring and edge finishing processes are taking place on the back of the gantry.





LED-system for vacuum block positioning





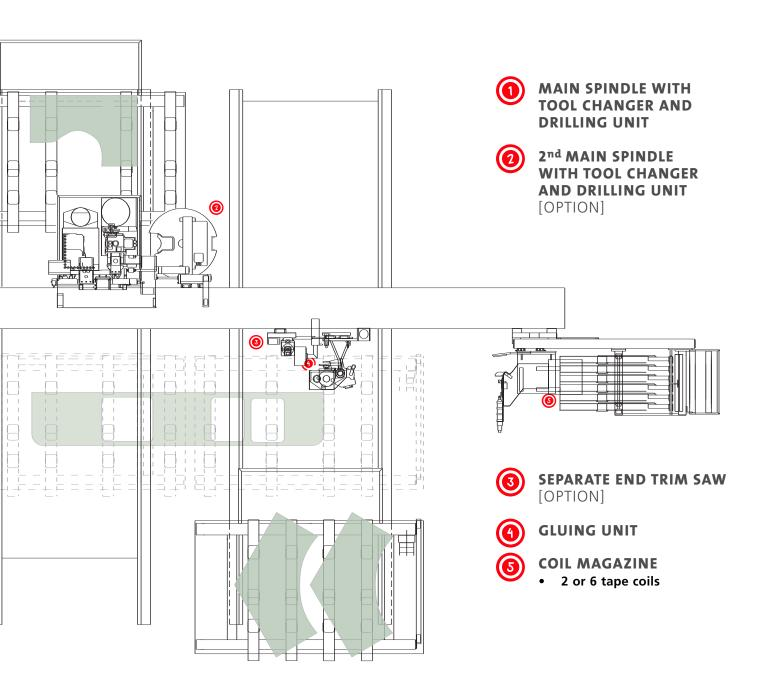


ann.com





Coil magazine





	[Routing and drilling machine]	[Edge banding machine]
WORKING AREA		
X	2 x 2,400 mm	2 x 2,100 mm
Υ	1,400 / 1,800 / 3,000 mm	1,400 / 1,800 mm
MACHINE		
Main spindle	7.5 kW – 14,5 kW (S1 operating mode 100 % usage)	7.5 kW – 14,5 kW (S1 operating mode 100 % usage)
Toolchanger	8-stations	18-stations
Travelling	x-direction	x-direction
Vertical drilling spindles	14 or 21	14 or 21
		C-axis (360°)
		Edge banding unit
OPTIONS		
	LED-system for vacuum block positioning	LED-system for vacuum block positioning
	Dyna-Point working-table	Dyna-Point working-table
	Chip conveyor belt	Chip conveyor belt
	2 <sup>nd</sup> or 3 <sup>rd</sup> main spindle	Various adaptor units

BIMA P 480 Concept plus

Subject to technical alterations and developments. The offer, respectively order confirmation are in any case the only relevant machine discribtion. The fotographs may show the machine without complete safety equipment. However safety equipment will be supplied. Fotographs may show options, which are not part of the standard execution.

2<sup>nd</sup> or 3<sup>rd</sup> tool changer

Date 04/2005

Further options: on request



IMA Klessmann GmbH Holzbearbeitungssysteme P.O. Box 12 46, 32292 Lübbecke Industriestraße 3, 32312 Lübbecke Germany Fon +49 5741 331-0

Fax +49 5741 4201 http://www.ima.de www.hoechsmann.com

BIMA P 480 V Concept plus

2 or 6 tape coils