olimpic k 560 automatic edge bander





automatic **edge** bander

Versatile and with high performance, Olimpic k 560 has been designed for all companies that require continuous and high quality production of a large number of panels even though they are all different from one to the next. Olimpic k 560 is now enriched with many solutions that guarantee always the best machining on any panel type.



OLIMPIC		K 56O
Panel thickness	mm	8 - 60
Edge thickness	mm	0,4 - 3 (opt. 8)
Feed speed	m/min	12 / 18
Compressed air	bar	6





cutting

edge banding

boring-routing calibrating-sanding assembling


technological advantages



toptech

"SGP" GLUE POT (SMART GLUE POT): PERFECT JOINT LINE AND USE OF EVA AND POLYURETHANE GLUE

Ideal glue line obtained through the spreading roller with a special knurling with variable pitch, and perfect dosing on any panel type. The use of EVA and Polyurethane glue is made possible by the anti-adherent plasma treatment and a fast and simple glue changeover.



"MULTIEDGE" OPERATING UNITS: THE BEST SET UP FOR ANY PANEL

Rapid and precise machining changeover between 2 different radii, thin edges and solid wood through controlled axes, for the best machining quality with any panel type.



AIRFUSION: "ZERO" GLUE LINE

Extraordinary finishing quality with the AirFusion technology that allows edgebanding without glue, thus ensuring that the joint between the edge and the panel is invisible.





operating groups



STARTOUCH CONTROL: JUST A "TOUCH" TO USE THE MACHINE

- Intuitive and easy to use thanks to its customized graphics and one touch mode
- Large dimensioned display (12") (opt.)
- Simple when choosing the machining required
- "TELESOLVE" (opt.) for diagnostics and on line service



BAR CODE READERNo errors with the automatic program recall (opt.).



RT-V PANEL EDGE TRIMMING UNIT: A PERFECT EDGE JOINT LINE

Surface without any imperfection on the panel edge before gluing. Utilizes 2 motors with opposite rotation and with large diameter diamond tools (100 mm). Panel edge trimming up to 3 mm thickness.





AAR ANTI-ADHESIVE GROUP

The **highest level of panel cleaning** by using spray guns that prevent any sticking of excess glue on the upper and lower panel surfaces (opt.).





INFRARED CERAMIC LAMP

Optimum glue adhesion with the heating of the surface to be machined (opt.).





VC 800 gluing unit

GLUING UNIT: ALL YOU NEED FOR QUALITY EDGEBANDING

A complete range of advanced technological solutions guarantees the perfect edge application in any working condition.

AIRFUSION DEVICE:

A "zero" glue line is obtained with the AirFusion technology that allows edgebanding without glue, thus ensuring that the joint between the edge and the panel is invisible (opt.).



SGP glue pot

SGP GLUE POT "SMART GLUE POT":

Ideal glue line obtained through the spreading roller with a special knurling with variable pitch, and a perfect dosing on any panel type. The use of EVA and Polyurethane glue is made possible by the anti-adherent plasma treatment and a fast and simple glue changeover (opt.).

PRE-MELTING UNIT:

The best glue quality available at any time, with the pre-melting unit for EVA glue ensuring that "freshly" melted glue is always on hand inside the glue pot (opt.).





K/SEL END CUTTIG UNIT: ALWAYS THE BEST CUTTING QUALITY

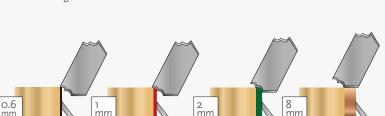
The best finishing quality in every edge banding operation using motors sliding on prismatic guideways and with the automatic tilting of the blades (opt.).



operating groups



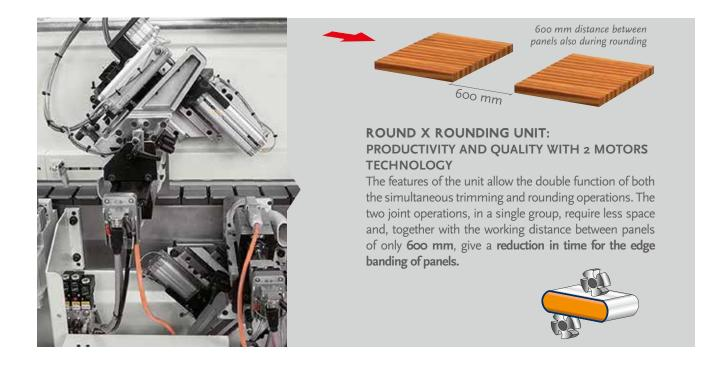
R-HP trimming unit



TRIMMING UNIT: QUICK MACHINE CHANGEOVER

Possibility to trim **2 different radius edges (R-HP)**, thin edges and solid wood lippings with automatic unit adjustment through 4 NC-controlled axes or with pneumatic positioning.



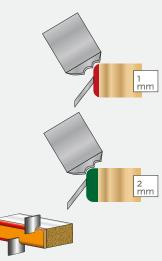





EDGE SCRAPING UNIT:

FOR A PERFECT RADIUS OF PLASTIC EDGES

High finishing quality of the PVC/ABS edges, thanks to the complete elimination of the marks left from the tools during trimming operations. Possibility to trim **2 different radii** with the NC automatic set up of 4 axes (RAS-HP).



RAS-HP edge scraping unit





RC-V GLUE SCRAPING UNIT: A PERFECT EDGE JOINT LINE

It eliminates any excess of glue on the panel/edge joint. It allows the removal of any excessive plastic edges (0,1 mm for edges up to 1 mm) (opt.).

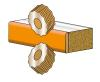
- Extraction hood with a suitable container and filter for long chips





BRUSHING UNIT

Cleaning and polishing of the panel edge (opt.).




NESTING COPYING DEVICES

The best finishing of panels with holes for hinges on the upper side due to the copying devices with 3 rotating contact points (available for R-HP and RAS-HP).



technical data and configurations



Maximum noise levels measured according to the operating conditions established by EN ISO 18217:2015. Acoustic pressure in process 80 dbA (measured according to EN ISO 11202, uncertainty K = 4 dB). Even if there is a correlation between above mentioned "conventional" noise emission values and average levels of personal exposure over eight hours of operators, these last also depend on the real operating conditions, duration of exposure, acoustic conditions of the working environment and presence of further noise sources, this means the number of machines and other adjacent processes.

OLIMPIC K 560

available solutions

E HP E		18	1/2				
T-E HP T-E		18	1/2				
ER2 HP ER2	18	1/2		\$i	00		
T-ER2 HP T-ER2	18	1/2		Δi Qi			
OPTIONAL GROUPS	18	→		1/2 >			



LOWER CONSUMPTION = LOWER COSTS = MORE COMPETITIVENESS

Sav€nergy allows the use of power only when it is required, making things operate only when they are really necessary. It means the machine automatically enters "stand-by" mode when there are no panels to be machined at any particular time (opt.).

THE STRONGEST WOOD TECHNOLOGIES ARE IN OUR DNA

SCM. A HERITAGE OF SKILLS IN A UNIQUE BRAND

Over 65 years of success gives SCM the centre stage in woodworking technology. This heritage results from bringing together the best know-how in machining and systems for wood-based manufacturing. SCM is present all over the world, brought to you by the widest distribution network in the industry.

65 years history

3 main production sites in Italy

300.000 square metres of production space

17.000 machines manufactured per year

90% export

20 foreign branches

350 agents and dealers

500 support technicians

500 registered patents



SCM GROUP, A HIGHLY SKILLED TEAM EXPERT IN INDUSTRIAL MACHINES AND COMPONENTS

INDUSTRIAL MACHINERY INDUSTRIAL COMPONENTS Technological components for the Group's machines and systems, Stand-alone machines, integrated systems and services dedicated to processing a wide range of materials. for those of third-parties and the machinery industry. Cms **L**es Asteelmec Cascmfonderie **C**scm HITECO TECHNOLOGIES FOR PROCESSING IOMPOSITE MATERIALS, ALUMINIUM, PLASTIC, GLASS, STONE, METAL WOODWORKING TECHNOLOGIES SPINDLES AND TECHNOLOGICAL COMPONENTS ELECTRIC PANELS METAL WORK CAST IRON











via Casale 450 - 47826 Villa Verucchio, Rimini - Italy tel. +39 0541 674111 - fax +39 0541 674274 scm@scmgroup.com www.scmwood.com

